TOGETHER WE CAN

CHANGE A LIFE CREATE A HOME BRIGHTEN A FUTURE OFFER A SENSE OF SECURITY PROVIDI SAFETY GIVE PEACE OF MIND

2022 ANNUAL REPORT

LIFE STORIES TAKE SHAPE AT LSS



"Returning hope to my

GIVE PEACE OF MIND

child. So happy to have my kiddo back in more ways than one."

Parent of a child, Summit Oaks Center, Residential Services for Children & Youth

CREATE A HOME

"You know what? I was filling out some paperwork and started to write the P.O. Box and then realized...wait...I have an address...a home."

Client, New Alternatives, Independent Living Services



CHANGE A LIFE

"This facility saved my daughter. You have given her a chance and I am forever thankful."

Parent of a child, Canyon Hills Center, Residential Services for Children & Youth

"I just want to say thank you for everything this program has taught me. I feel blessed to have the knowledge I need to be a better person, not only to other people, but to myself."

Client, Re-Entry Services

"I left with a feeling of hope, knowing there is a chance makes all the difference now."

Client. Center for Financial Resources



BRIGHTEN A FUTURE

"I saw improvement in my son's behaviors. He learned different ways to cope with his feelings and found success using the skills he learned."

Client, Behavioral Health Services



TOGETHER WE CAN

Rebecca **Kiesow-Knudsen** PRESIDENT/CEO

The challenges of the last three years have changed the landscape of the work that we do at LSS. Not only have local community needs shifted, but funding, staffing and service delivery models have also shifted.

Our strategic planning process over the last year has engaged the Governing Board of Directors, executive and leadership teams, and LSS staff in conversations about how those changing dynamics will impact us over the next four years.

At LSS we're passionate about making a difference in South Dakota communities and addressing emerging community needs. We believe that a focus on services that strengthen families and help keep youth at home and in their community will help attain our vision for South Dakota—that all South Dakotans will be healthy, safe and accepted.

We have established a number of organizational and operational strategies to be achieved for us to reach that goal. We are hopeful that after four years we will be able to say—Together we made a significant impact for the people of South Dakota.

OUR MISSION Inspired by God's love, we care for, support and strengthen individuals, families and communities.

OUR VISION

All people in South Dakota will be healthy, safe and accepted.

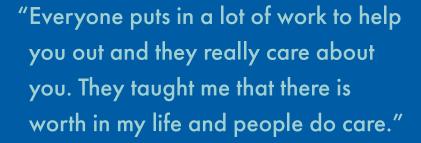
OUR VALUES Our core values are grounded by our faith in God- they guide our hands and feet, our hearts and words as we serve our neighbors as God intended. Our core values guide our work with the people we serve and those who serve them.

COMPASSIONATE **APPRECIATIVE** RESPECTFUL **ETHICAL STRATEGIC**

OFFER A SENSE OF SECURITY

"I love hanging out with my mentor. She encourages me to always be myself no matter what. You don't have to change who you are for someone else."

Child, Mentoring Services



Client, Canyon Hills Center, Residential Services for Children & Youth




PROVIDE SAFETY

"Every child deserves to grow up safe and protected from abuse and neglect – that is our goal at LSS. Caring foster parents offer children support and stability when they need it most."

Foster Parent, Foster Care Services

"You saved us. You helped us to get the counseling that we needed. To give my son a fighting chance to be a good man. So, thank you!"



HIGH STANDARD OF QUALITY OF CARE

LSS helps to transform the lives of people of all ages, faiths, races and economic status with professional, confidential and affordable services. Our bar is set high for standards of quality service and service delivery to best ensure that all people in South Dakota will be healthy, safe and accepted. LSS monitors and reviews client outcomes as a gauge of programmatic quality. Through the use of standardized assessment tools, leadership can monitor outcomes data and implement programmatic adjustments when needed.

Functional Family Therapy outcomes are strong.

97% of youth and

98%
of parents reported improved family functioning.

96%
of youth were in school or
working at discharge.





Youth at New Alternatives were successful at discharge.

96%
were discharged to safe
and stable housing and

94% were employed or in school at discharge.

Youth in residential treatment programs were successful at discharge.

81%

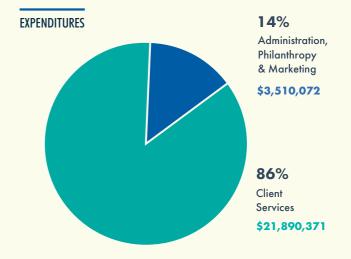
of youth were discharged to a less restrictive environment.

100%

of youth who were referred by schools were discharged to their home with a parent or relative.

TRANSFORMING PEOPLE'S LIVES 31,071 TIMES YEAR ENDING JUNE 30, 2022

| BEHAVIORAL HEALTH | | 5,471 |
|---|----------------------------------|--------|
| RESIDENTIAL | | 499 |
| Children & Youth Family Counseling | 169 330 | |
| ALTERNATIVES TO DETENTION | | 6,896 |
| Children & Youth Family | 2,692 4,204 | |
| INDEPENDENT LIVING | | 836 |
| CARES WRAPAROUND SERVICES | | 82 |
| FOSTER CARE | | 2,534 |
| Children Foster Parents Kinship | 176 49 2,309 | |
| RESOURCE FAMILY SERVICES | | 1,254 |
| ADOPTION | | 218 |
| Adoption Services Education | 44 174 | |
| CENTER FOR FINANCIAL RESOURCES | | 5,275 |
| Counseling Services Education | 2,734 2,541 | |
| CENTER FOR NEW AMERICANS | | 5,555 |
| Refugees Resettled Secondary Migrants Immigration Counseling ESL Training Interpreter | 75 119 958 280 4,123 | |
| MENTORS/MENTEES | | 1,336 |
| CHILDCARE & EDUCATION | | 1,115 |
| TOTAL | | 31,071 |



STATEMENT OF FINANCIAL POSITION

YEAR ENDING JUNE 30, 2022

| | OPERATING & OTHER FUNDS | FOUNDATION | HOUSING | TOTAL FUNDS |
|--------------------------------|-------------------------|------------|-----------|-------------|
| ASSETS | | | | |
| Cash & Investments | 4,910,318 | 4,861,534 | 2,723,839 | 12,495,691 |
| Other Current Assets | 3,028,581 | - | 1,371 | 3,029,952 |
| Property & Equipment | 14,241,043 | - | 361,613 | 14,602,656 |
| TOTAL ASSETS | 22,179,942 | 4,861,534 | 3,086,823 | 30,128,299 |
| LIABILITIES & NET ASSETS | | | | |
| Current Liabilities | 2,690,443 | - | 25,865 | 2,716,308 |
| Long Term Liabilities | 4,143,272 | 67,581 | - | 4,210,853 |
| TOTAL LIABILITIES | 6,833,715 | 67,581 | 25,865 | 6,927,161 |
| NET ASSETS | 15,346,227 | 4,793,953 | 3,060,958 | 23,201,138 |
| TOTAL LIABILITIES & NET ASSETS | 22,179,942 | 4,861,534 | 3,086,823 | 30,128,299 |

LUTHERAN SOCIAL SERVICES OF SOUTH DAKOTA

STATEMENT OF ACTIVITIES

YEAR ENDING JUNE 30, 2022

| | OPERATING & OTHER FUNDS | FOUNDATION | HOUSING | TOTAL FUNDS | PERCENT |
|-----------------------------------|-------------------------|------------|---------|---------------------|---------|
| REVENUE & SUPPORT | | | | | |
| Fees & Grants-Public | 16,851,136 | - | 168,076 | 1 <i>7</i> ,019,212 | 72% |
| Client Fees | 4,354,047 | - | - | 4,354,047 | 18% |
| Individual Contributions | 1,434,886 | 83,654 | - | 1,518,540 | 6% |
| United Way Support | 1,083,591 | - | - | 1,083,591 | 5% |
| Church Related Sources | 217,138 | - | - | 217,138 | 1% |
| Investment & Other Revenue | 197,493 | (639,126) | (562) | (442,195) | -2% |
| TOTAL REVENUE & SUPPORT | 24,138,291 | (555,472) | 167,514 | 23,750,333 | 100% |
| EXPENDITURES | | | | | |
| Program Expense | 21,722,455 | - | 167,916 | 21,890,371 | 86% |
| Management & Support | 2,823,860 | - | - | 2,823,860 | 11% |
| Philanthropy Services & Marketing | 686,212 | - | - | 686,212 | 3% |
| TOTAL EXPENDUTURES | 25,232,527 | - | 167,916 | 25,400,443 | 100% |
| LSS FOUNDATION SUPPORT | 206,928 | (206,928) | - | - | |
| INTERFUND TRANSFERS | (139,563) | 139,563 | - | _ | |
| PANDEMIC RELATED ASSISTANCE | 1,667,000 | - | - | 1,667,000 | |
| CHANGE IN NET ASSETS | 640,129 | (622,837) | (402) | 16,890 | |

LSS OF SOUTH DAKOTA FOUNDATION, INC.

The LSS Foundation strengthens the long-term financial future of LSS of SD by having an ongoing fund in which the principal remains untouched and a percent of the earnings are used to support LSS services. The Founders Family is a recognition society for those who have included LSS in their estate plans or given a substantial, immediate gift to LSS.

FISCAL YEAR 2021-22

\$206,928

DISTRIBUTED TO LSS FROM THE FOUNDATION







BOARD OF DIRECTORS

PAUL BRUFLAT Chair, Sioux Falls

ELIZABETH DUFFY Chair Elect, Sioux Falls

TOLCHA MESELE

Secretary/Treasurer, Sioux Falls

JOEL BLACK Rapid City

REV. REBECCA BREDDIN Madison

KIM COURNOYER Dell Rapids

PAT EIDSNESS Sioux Falls

KIM ELBERS Sioux Falls

BISHOP CONSTANZE HAGMAIER Sioux Falls

CURT HOHMAN Chester

REV. BECKY PIPER Rapid City

REV. CRAIG WEXLER

GOI YOL Sioux Falls

FOUNDATION BOARD OF DIRECTORS

JOEL BLACK, Rapid City, Chair CURT HOHMAN, Chester, Vice Chair/Secretary

KATHY MCHENRY, Clark RON HEGGE, Renner ALLAN JOHNSON, Sioux Falls Lutheran Social Services of South Dakota serves people of all ages, races, faiths and economic levels throughout the state of South Dakota with professional, confidential and affordable services.

Licensed by the State of South Dakota

Accredited by the Council

An Equal Opportunity Employer

A United Way Agency

A member of Lutheran Services in America

Supported by the South Dakota Synod of the Evangelical Lutheran Church in America



In Psalm 24:1-2 David prays:

"The earth is the Lord's, and everything in it, the world, and all who live in it."

In an effort to be good stewards of natural and financial resources, we are posting the 2022 donor listing online. If you wish to view the listing, it can be found at

ThankYou.LssSD.org



LUTHERAN SOCIAL SERVICES OF SOUTH DAKOTA
705 EAST 41ST STREET, SUITE 200
SIOUX FALLS, SD 57105-6048
(605)444-7500 • (800)568-2401 LssSD.org

ORGANIZATION
U.S. POSTAGE
PAID

NON-PROFIT

PERMIT NO. 678 SIOUX FALLS, SD

LUTHERAN SOCIAL SERVICES

SERVING SOUTH DAKOTA

EXECUTIVE LEADERSHIP

Rebecca Kiesow-Knudsen President/CEO

Nathan Beyer

Vice President, Finance & Support Services

Sheri Ekdom

Vice President, Community Services

Paige Short

Vice President, Philanthropy Services

Amy Witt

Vice President, Children & Youth Services

ADMINISTRATION, PHILANTHROPY SERVICES

705 East 41 st Street, Suite 200 Sioux Falls, SD 57105-6048 605-444-7500 • 800-568-2401 www.LssSD.org

Northeast and Southeast Region 605-444-7500 • 800-568-2401

Western Region

605-791-6700 • 800-260-1439

COMMUNITY SERVICES Behavioral Health, Aberdeen

605-262-6300 • 800-584-9248

Behavioral Health, Rapid City 605-791-6700 • 800-260-1439

Behavioral Health, Sioux Falls 605-444-7631 • 800-568-2401 Satellites: Brookings, Mitchell

Behavioral Health, Watertown

605-882-2740 • 800-568-7116 Satellites: Milbank, Sisseton

Center for Financial Resources

Statewide services based in Sioux Falls. Online and phone services available statewide. 605-330-2700 • 888-258-2227 Satellites: Aberdeen, Brookings, Huron, Mitchell, Watertown, Yankton

Center for New Americans

Statewide services based in Sioux Falls 605-731-2000 • 866-242-2447 Satellite: Aberdeen, Huron

Multi-Cultural Center

Sioux Falls 605-367-7401

Community Interpreter Services Statewide services based in Sioux Falls 605-731-2010 • 800-973-5764

Childcare & Education

Multiple Sioux Falls locations 605-371-8770

Disaster Response Services

Statewide services based in Sioux Falls 605-444-7500 • 800-568-2401

Mentoring Services

605-444-7803 • 800-568-2401 Sioux Falls, Baltic, Brandon Valley, Canton, Dell Rapids, Flandreau, Garretson, Harrisburg, Lennox, Tea Area, Tri-Valley & West Central school districts

Better Together

Sioux Falls, Brookings 605-444-7803 • 800-568-2401

Older Adult Resource Network, OARN

Douglas and Charles Mix counties 605-444-7803

Re-Entry Services

Offices located in Rapid City and Sioux Falls 605-731-2021 • 866-444-7689

CHILDREN & YOUTH SERVICES Adoption & Pregnancy Counseling Services

Statewide services with offices in Sioux Falls and Rapid City 605-221-2346 • 888-201-5061

Alternatives to Detention Arise Youth Center

605-716-1837 Rapid City 605-221-2346 Sioux Falls

CARES Wraparound Services

Based in Sioux Falls and Watertown 605-444-7500 • 800-568-2401

Community Resource Program

Statewide services with offices in Aberdeen, Rapid City and Sioux Falls 605-791-6700 • 800-260-1439

Foster Care Services

605-791-6700 • 800-260-1439 Rapid City 605-221-2346 • 888-201-5061 Sioux Falls

Intensive Independent Living Services

New Alternatives, Rapid City 605-791-2405

Kinship Services

Statewide services based in Sioux Falls, Rapid City, Aberdeen, Pierre and Watertown 605-221-2346 • 888-201-5061

Residential Services for Children & Youth

Canyon Hills, Spearfish 605-559-3500

New Beginnings, Aberdeen 605-262-5300

Summit Oaks, Sioux Falls 605-221-2346

Resource Family Services

Statewide services based in Sioux Falls, Rapid City, Aberdeen, Brookings, Mobridge, Pierre, Winner 605-221-2346 • 888-201-5061